

Measurements of the like-sign pion and kaon femtoscopic correlations at NICA energies



- P. Batyuk⁴,
- Y. Khyzhniak¹,
- O. Kodolova²,
- L. Malinina^{2,4},
- K. Mikhaylov^{3,4}
 - 1. NRNU MEPhl
 - 2. SINP MSU
 - 3. ITEP
 - 4. JINR

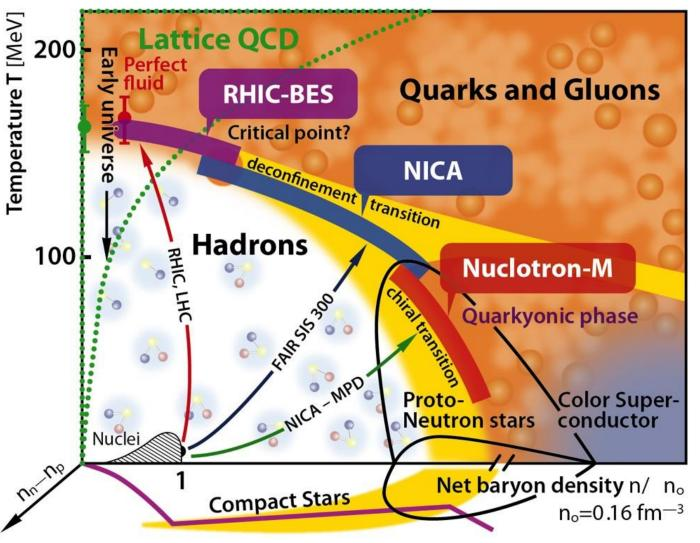








The QCD Phase Diagram



Main goals

- Explore QCD phase diagram, study the Equation of State (EoS) and transport properties of the medium
- Search for the 1st-order phase transition and critical point
- Study turn-on and turn-off signatures of sQGP

How to study

- Collisions of ions at various energies
 - BES-I and BES-II programs at RHIC
 - MPD and BM@N experiments at NICA
 - NA61/SHINE experiment at SPS

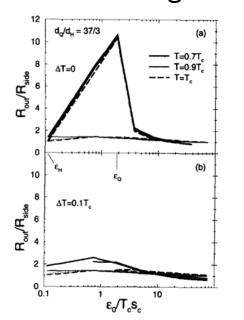
Searches for the First-order Phase Transition

STAR. PRL 120 (2018) 062301

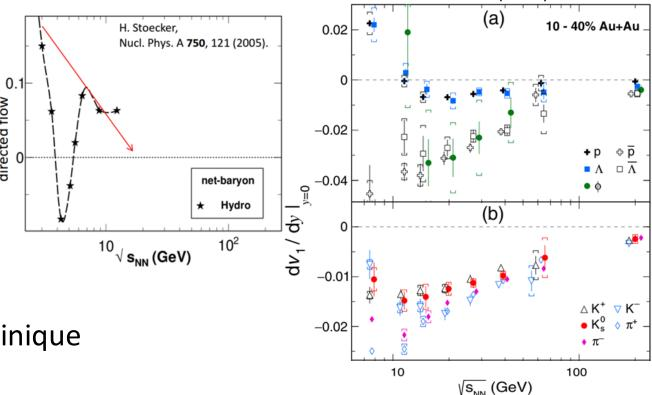
- Softening of the EoS
 - Could be observed in the dv₁/dy slope
 - Strong softening: consistent with the 1st-order phase transition
 - Weaker softening: likely due to crossover



• Could be observed using femtoscopy techinique



D.H. Rischke, M. Gyulassy. NPA 608 (1996) 479



Correlation Femtoscopy

• Two-particle correlation function (CF):

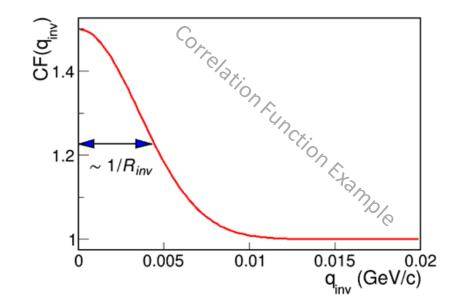
CF(p₁, p₂)=
$$\int d^4r \ S(r, k) |\Psi_{1,2}(r, k)|^2$$

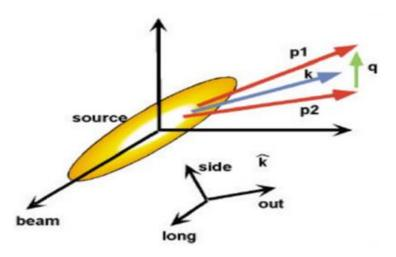
r=x₁-x₂ and q=q_{inv}= p₁ - p₂

• Experimentally:

$$CF(q) = A(q)/B(q)$$

- A(q) contain quantum statistical (QS) correlations and final state interactions (FSI)
- B(q) obtained via mixing technique (does not contain QS and FSI)





S. Pratt. PRD 33 (1986) 1314 G. Bertsch. PRC 37 (1988) 1896

The relative pair momentum can be projected onto the Bertsch-Pratt, out-side-long system:

 q_{long} – along the beam direction q_{out} – along the transverse momentum of the pair q_{side} – perpendicular to longitudinal and

outward directions

Correlation functions are constructed in Longitudinally Co-Moving System (LCMS), where $p_{1z}+p_{2z}=0$

Why Correlation Femtoscopy?

 Access to the spatial and temporal information about a particle-emitting source at kinetic freeze-out

• Different particle species are sensitive to various effects (Final State Interactions (FSI), transport properties, asymmetries, etc...)

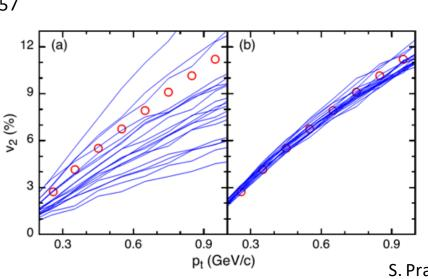
V.M. Shapoval et al. NPA 968 (2017) 391

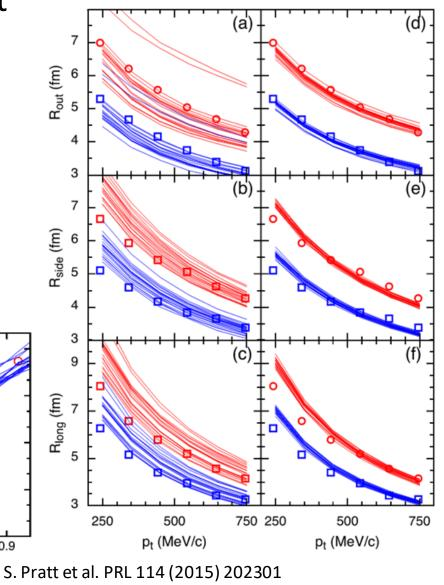
M.A. Lisa et al. Ann. Rev. Nucl. Part. Sci. 55 (2005) 357

D.H. Rischke, M. Gyulassy. NPA 608 (1996) 479

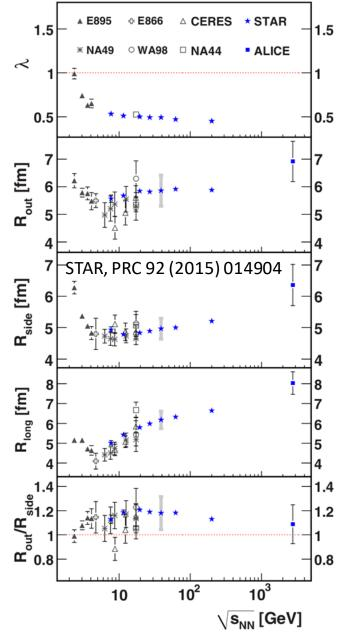
R. Lednicky et al. Phys. Lett. B 373 (1996) 30

• Strong model constraints

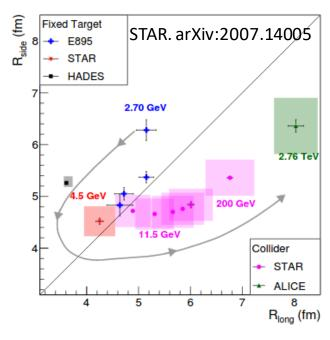


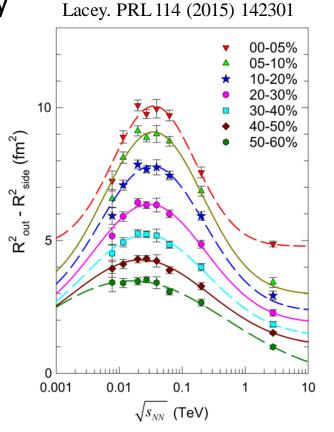


Femtoscopy: World Systematics



- Precise measurements in a broad energy range (from 7.7 to 2.76 GeV)
 - Need more high-statistics measurements at low energies
- Precise measurements exist only with pions
 - Need heavier particles

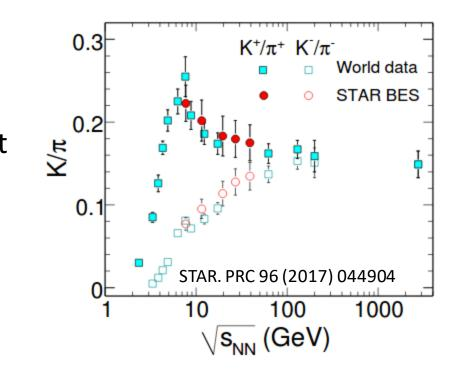


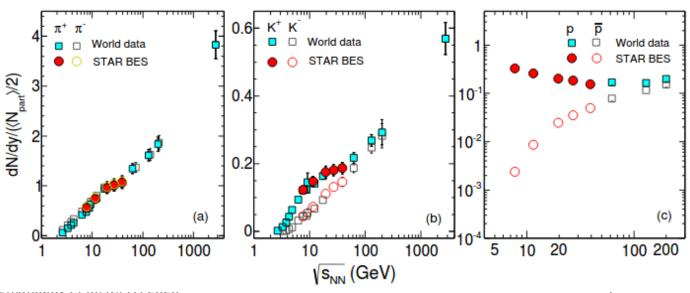


Femtoscopy with Strange Particles

- Contain strange (antiquark)quark
- Enhansement of strange particle yields was one of the first suggested signatures of QGP
 - J. Rafelski and B. Muller. PRL 48 (1982) 1066P. Koch, B. Muller and J. Rafelski. Phys. Rept. 142 (1986) 167
- Interesting behaviour was observed in K/π ratios at NICA energies
- Could be sensitive to different production mechanisms at low collision energies

We would like to explore the charged kaon femtoscopy at NICA/FAIR/RHIC energies using femtoscopy technique
This talk is dedicated to the study with the UrQMD model (hadron gas assumption)





Correlation Functions

- Examples of the correlation functions of pions and kaons obtained for Au+Au collisions at Vs_{NN}=7.7 GeV
- Correlation functions were fitted with:

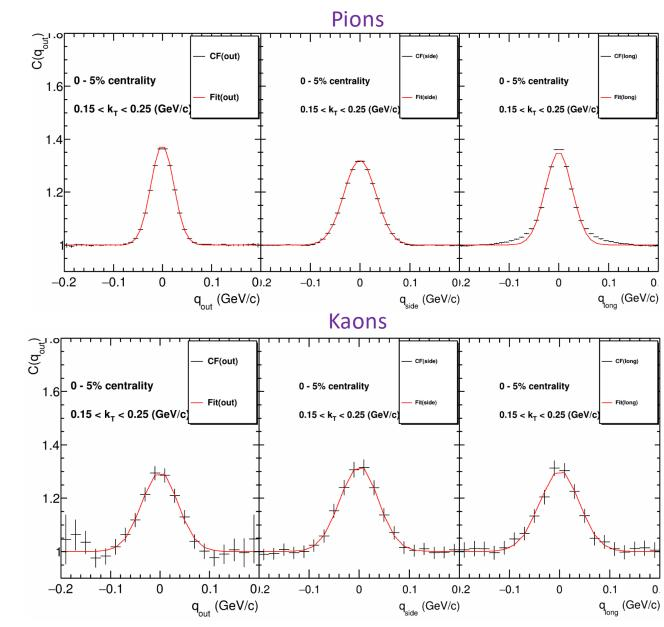
$$C(q_{out}, q_{side}, q_{long}) = 1 + \lambda e^{-R_{out}^2 q_{out}^2 - R_{side}^2 q_{side}^2 - R_{long}^2 q_{long}^2}$$

Where:

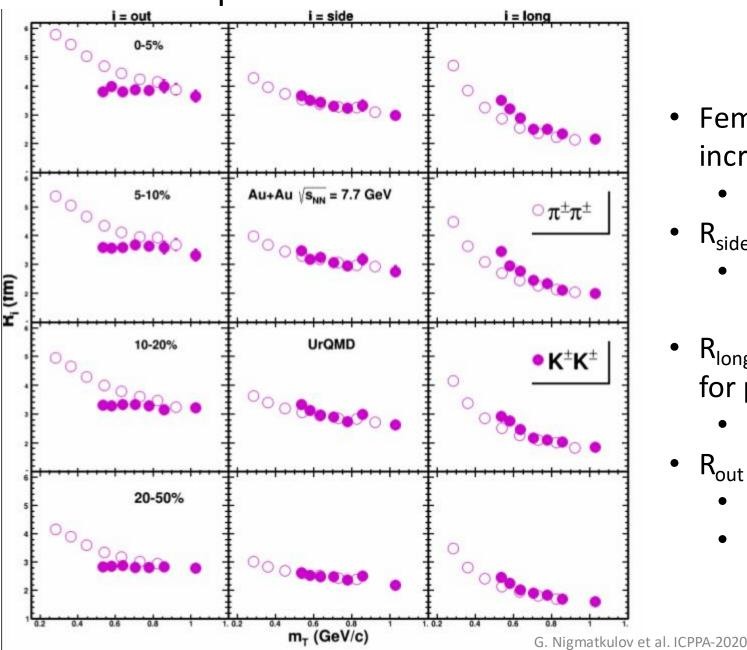
R_{side} – size of the emission region

R_{out} – sensitive to the emission duration

R_{long} – proportional to the system lifetime



Femtoscopic Radii of Pions and Kaons



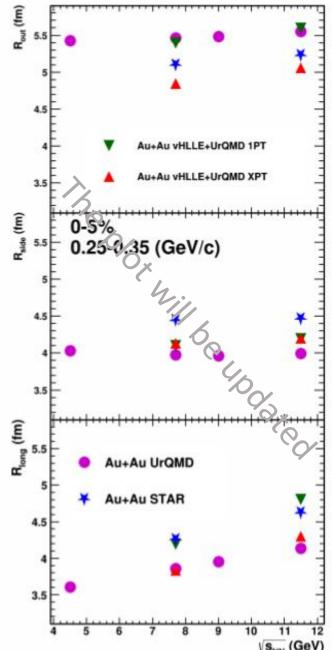
- Femtoscopic radii of pions decrease with increasing transverse mass
 - Influence of radial flow
- R_{side} values for pions and kaons are similar
 - Similar size of the particle-emitting region
- R_{long} for kaons is generally larger than that for pions
 - Influence of resonances?
- R_{out} pions and kaons behave differently
 - Different emission duration?
 - Change of the production mechanism?

Energy dependence of femtoscopic radii

• Estimated radii for NICA energy range $(\sqrt{s_{NN}} = 4-11 \text{ GeV})$

 Pion radii slightly increase with increasing collision energy

• Excitation function of R_{long} suggests a slight increase of the system lifetime with increasing $\sqrt{s_{NN}}$



Summary

• We performed the first model estimation of kaons femtoscopic radii using the UrQMD model

• Pion femtoscopic radii decrease with increasing transverse momentum

- Kaon radii depence as a function of transverse mass show:
 - R_{side} values for pions and kaons are similar
 - R_{long} for kaons is generally larger than that for pions
 - R_{out} pions and kaons behave differently
- Energy dependence of Rlong for both pions and kaons at NICA energies suggests a slight increase of the system lifetime